TECHNICAL DATA

MQ-136 GAS SENSOR

FEATURES

Fast response and High sensitivity

Stable and long life Simple drive circuit

APPLICATION

They are used in air quality control equipments for buildings/offices, are suitable for detecting of H₂S.

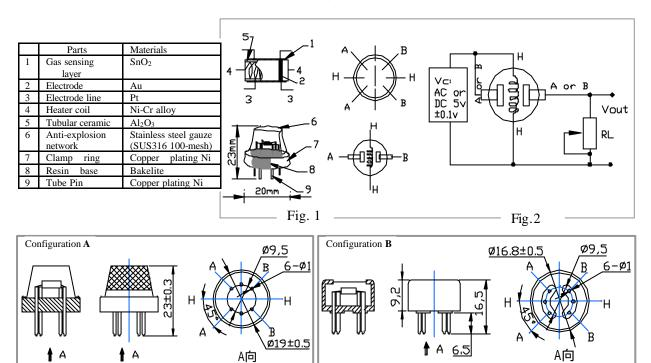
SPECIFICATIONS

A. Sta	andard work condition		
Symbol	Parameter name	Technical condition	Remarks
Vc	Circuit voltage	5V±0.1	AC OR DC
$V_{\rm H}$	Heating voltage	5V±0.1	ACOR DC
R _L	Load resistance	can adjust	
R _H	Heater resistance	31 ± 5%	Room Tem
$P_{\rm H}$	Heating consumption	less than 800mw	
B. E	nvironment condition		

D. Environment condition					
Symbol	Parameter name	Technical condition	Remarks		
Tao	Using Tem	-10 -45			
Tas	Storage Tem	-20 -70			
R _H	Related humidity	less than 95%Rh			
O_2	Oxygen concentration	21%(standard condition)Oxygen	minimum value is		
		concentration can affect sensitivity	over 2%		

C. Sensi	tivity characteristic		
Symbol	Parameter name	Technical parameter	Ramark 2
Rs	Sensing Resistance	30K -200K (10ppm H ₂ S)	Detecting concentration scope : 1-100ppm H ₂ S
(20/5) H ₂ S	Concentration Slope rate	0.65	
Standard Detecting Condition	Temp: 20 ± 2 Vc: $5V \pm 0.1$ Humidity: $65\% \pm 5\%$ Vh: $5V \pm 0.1$ Over 24 hour		
Preheat time			

D. Structure and configuration, basic measuring circuit



Structure and configuration of MQ-136 gas sensor is shown as Fig. 1 (Configuration **A or B**), sensor composed by micro AL₂O₃ ceramic tube, Tin Dioxide (SnO₂) sensitive layer, measuring electrode and heater are fixed into a crust made by plastic and stainless steel net. The heater provides necessary work conditions for work of

sensitive components. The enveloped MQ-136 have 6 pin ,4 of them are used to fetch signals, and other 2 are used for providing heating current.

Electric parameter measurement circuit is shown as Fig.2

E. Sensitivity characteristic curve

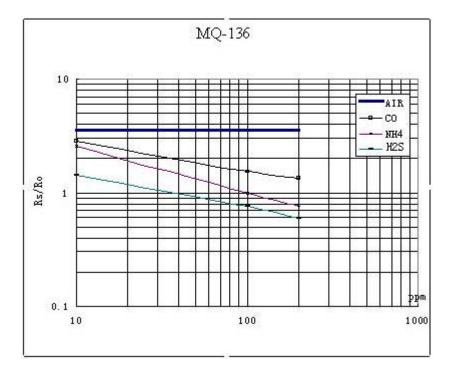


Fig.3 is shows the typical sensitivity characteristics of the MQ-136 for several gases. in their: Temp: 20 $\$ Humidity: 65%, O_2 concentration 21% RL=20k Ro: sensor resistance at 10ppm of H₂S in the clean air. Rs: sensor resistance at various concentrations of gases.

Fig.3 sensitivity characteristics of the MQ-136

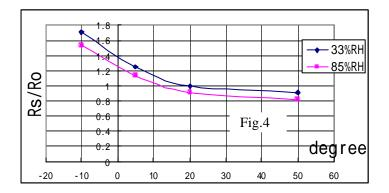


Fig.4 is shows the typical dependence of the MQ-136 on temperature and humidity. Ro: sensor resistance at 10ppm of H_2S at 33% RH and 20 degree. Rs: sensor resistance at 10ppm of H_2S at different temperatures and humidity.

SENSITVITY ADJUSTMENT

Resistance value of MQ-136 is difference to various kinds and various concentration gases. So, When using this components, sensitivity adjustment is very necessary. we recommend that you calibrate the detector for 10ppm H₂S concentration in air and use value of Load resistance that (R_I) about 20 K (10K to 47 K).

When accurately measuring, the proper alarm point for the gas detector should be determined after considering the temperature and humidity influence.

